

## Hydraulic couplings

Art. No. 242.01 B to 242.65 B

B series

Acc. to ISO 7241-1, B Series.

This coupling series combines an extremely small pressure drop with maximum hydraulic power transmission.

Interchangeable with all couplings and plugs manufactured according to the above standard.

The patented pressure eliminator permits disconnection even if back pressure has built up (up to 200 bar). The pressure eliminator can be used in all applications where there is a risk of pressure build-up after the line has been separated. It allows effortless connection under pressure.

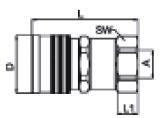
The mating part must be pressureless in order for the eliminator to function optimally.

Areas of application: chemical industry, food technology, automotive, offshore.

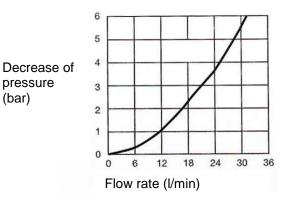
Operating temperature Housing Unlocking sleeve Balls, springs Valve Push-in plug Sealant -30 °C to 100 °C Nickel -plated brass (DN 6.3 to DN 12.5), steel (DN 19, DN 20) Steel (DN 6.3: nickel-plated brass) Stainless steel Brass Steel NBR



242.01 B



## Decrease of pressure for viscosity 32cSt at 40 °C acc. to ISO 7241/2-2000



max. Length a/f L1 D
perating mm mm mm mm ressure
400 bar 57.0 24 12.0 28.0
320 bar 63.0 30 12.0 34.0
300 bar 66.0 33 14.0 40.0
300 bar 81.0 46 16.0 52.0
300 bar 94.0 50 20.0 62.0
9 4 3 3 3 (

→ Flow rate measurement: Oil for viscosity 32cSt at 40 °C acc. to ISO 7241/2-2000, pressure drop 0.5 bar

RIEGLER & Co. KG, Sales Engineering Schützenstraße 27 | 72574 Bad Urach Phone +49 7125 9497-642 technik@riegler.de edition 01/2024

 $\bigcirc$ 

both sides

sealing

Р 5-7\_е

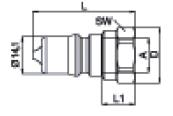
Р 5-7\_е

## Hydraulic couplings Art. No. 242.01 B to 242.65 B





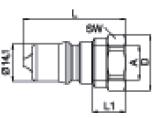
242.51 B



Push-in plug without pressure eliminator, hardened, galvanised steel, female										
Art. No.	Ident No.	Connection	DN	max. operating pressure	Length mm	a/f mm	L1 mm	D mm		
242.51 B	107733	G 1/4 female	6.3	400 bar	38.0	19	12.0	21.0		
242.52 B	107734	G 3/8 female	10.0	320 bar	42.0	22	12.0	24.0		
242.53 B	107735	G 1/2 female	12.5	300 bar	46.0	27	14.0	31.0		
242.54 B	107736	G 3/4 female	19.0	300 bar	59.0	36	16.0	39.0		
242.55 B	107737	G 1 female	20.0	300 bar	70.0	42	20.0	46.0		



242.61 B



## Push-in plug with pressure eliminator, hardened, galvanised steel, female

Art. No.	Ident No.	Connection	DN	max. operating pressure	Length mm	a/f mm	L1 mm	D mm
242.61 B	107738	G 1/4 female	6.3	400 bar	38.0	19	12.0	21.0
242.62 B	107739	G 3/8 female	10.0	320 bar	42.0	22	12.0	24.0
242.63 B	107740	G 1/2 female	12.5	300 bar	46.0	28	14.0	31.0
242.64 B	107741	G 3/4 female	19.0	300 bar	59.0	36	16.0	39.0
242.65 B	107742	G 1 female	20.0	300 bar	70.0	42	20.0	46.0